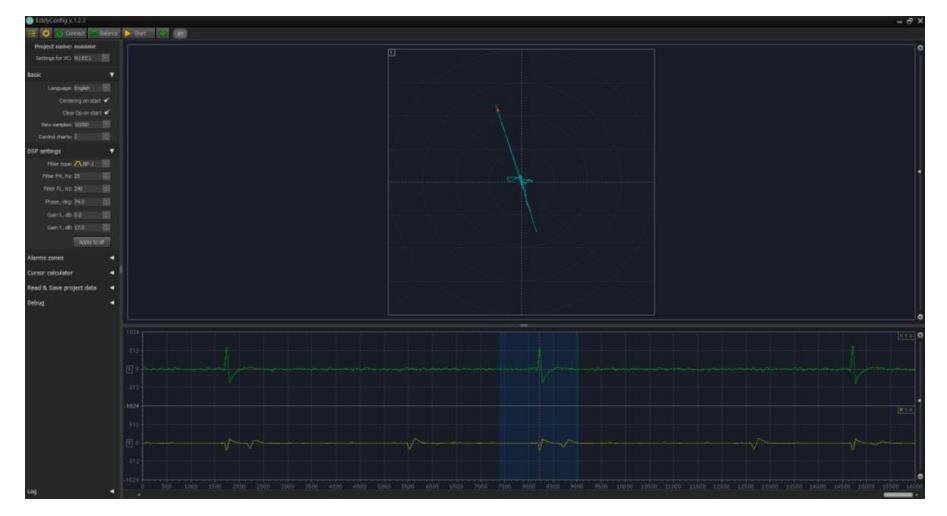




Appearance of the SMARTSCAN-FA System




Interface of the program for controlling the mechanical part of the system



Eddycon D eddy current flaw detector setup program interface with signal from EDM notch with dimensions $1.52 \times 0.76 \times 0.1 \text{ mm } (L \times W \times H)$



Testing program interface

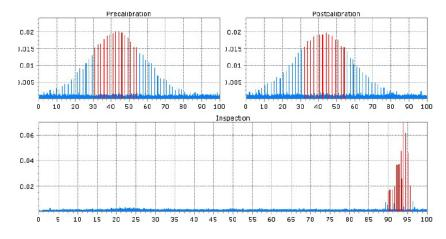


Rotational calibration block for checking the performance of the ECP

Eddy current system SmartScan-FA Report



Main info			Inspection timings			
NDT Inspector	Anton		Start wheel testing		10:36:48	
Customer	Local		Start inspection		10:37:28	
Test date, time	2024.09.06 10:41:45		Stop inspection		10:41:11	
Test result	FAIL		Stop wheel testing		10:41:42	
File name	678_2024.09.0	06_10.41.pdf				
Eddycon D s/n	38					
ECP	SU200K6D-380BSh s/n 65					
Wheel parameters						
Wheel P/N	2608811-5_FL	NG_UP	Type	Tail	Half	Inner
Serial number	678					
Work order	WO06092024					
Aircraft specification	BOEING 767					
Wheel diameter (mm)	570					
System parameters						
Rotation direction	counterclockwise					
ECP UP position	287					
ECP DOWN position	120					
Flange position	UP					
Helix step (mm)	1.2					
Wheel rotation speed (rpm)	50					
Flaw detector settings	5					
Frequency (kHz)	200.000					
Drive voltage (V)	6.000					
Gain 1 (dB)	10.000	Gain 2 (dB)	10.000	Gain '	Y (dB)	17.000
Filter Type	BandPass					
FH (Hz)	25	FL (Hz)	350			
Phase (deg)	75.500					
Alarm zone	P1: X = -0.02	Y = 0.015	P2: X = 0.0	2 Y = 0.	015	



Appearance of the SMARTSCAN-FA SyExample of a wheel disc inspection protocol stem



SmartScan FA

Aircraft Wheel Inspection System

www.okondt.com



Thank you for your attention